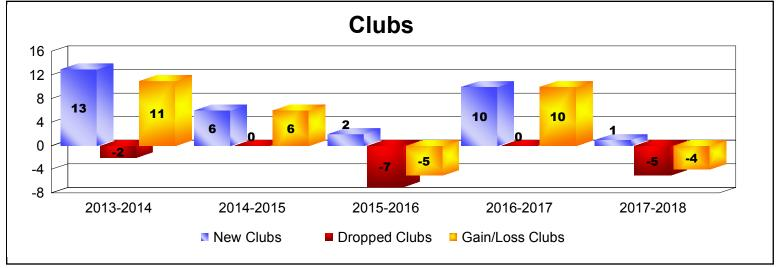
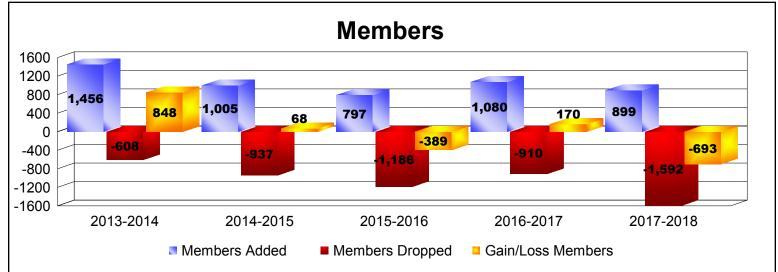
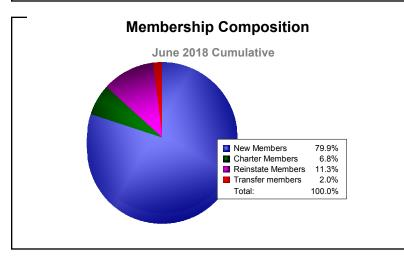
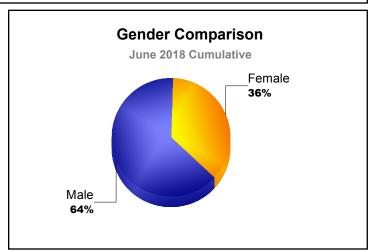
District 300A2 As of June 2018 Cumulative

Year	New Clubs	Dropped Clubs	Gain/ Loss Clubs	New Members	Charter Members	Reinstate Members	Transfer Members	Total Member Added	Total Members Dropped	Gain/ Loss Members
2013-2014	13	-2	11	867	534	40	15	1456	-608	848
2014-2015	6	0	6	684	237	64	20	1005	-937	68
2015-2016	2	-7	-5	593	74	112	18	797	-1186	-389
2016-2017	10	0	10	674	331	61	14	1080	-910	170
2017-2018	1	-5	-4	718	61	102	18	899	-1592	-693
Average	6	-3	4	707	247	76	17	1047	-1047	1









MBR0065 Page 1 of 1 8/27/2018 9:23:02AM